

















Contents

- 03 Greetings from Sara
- 04 SAGOSKATT collection
- 05 Soft toy drawing competition
- **06** Types of Christmas trees
- 09 Winter art & craft
- 10 Christmas advent calendar
- 12 Spot the difference
- **14 Endangered species**
- 15 About polar bear
- 16 10 cool facts about polar bear
- 18 Threats to polar bears
- 20 Inbox@ småles
- 23 Colour me
- 24 Comic

Hej småles!

We are coming to the end of the year with great learnings over the past few bug news issues. Let's enjoy this holiday season by learning more about Christmas festivities. Ever wondered, there are more than one types of Christmas tree? Flip through to page 6 and explore the different type of Christmas trees and get occupied the whole month of December with our exclusive advent calendar on page 10.

We will also learn about endangered species and indulge into polar bears and the threats they face. Visit page 15 for more info.





Designed by kids

supporting children's right to play

Say hi to Llama, Candy, Brown bear, Globeman, Eggplant car and Ladybug mouse – our new SAGOSKATT soft toy collection. They are all designed by kids that participated in our annual drawing competition. The full purchase price goes to local initiatives supporting children's right to play, develop and have fun. Find out more at IKEA.my/SAGOSKATT.



Candy

Designed by Cleménce, 8 years old: "I love candy and my soft toy also eats loads of candy. She's lucky since she can travel and make other children happy. Please hug a lot."



Ladybug mouse

Designed by Maria, 9 years old: "My soft toy looks like a mouse dressed as a ladybug. She's changing costumes for a carnival party. Play with her and treat her well."



Llama

Designed by Christel, 6 years old: "I've drawn a llama, an animal that I like. I told my soft toy to always be with you and keep you company. Give Llama a lot of love, because it's special."



Globe man

Designed by Yo-Pong, 12 years old: "It's the beautiful planet we live on and I dream that one day I can rollerblade to every corner of the Earth. There is only one planet, so we must take good care of it."



Eggplant car

Designed by Ayaan, 8 years old: "My Halloween-themed terrifying car likes to lie under my bed and scare intruders away. You can have fun too when you see how my car frightens the enemies."



Brown bear

Designed by Sofia, 6 years old: "My soft toy is a bear and during the day it rides on a dog. Good bear, soon you'll be loved! Treat him well and sometimes watch movies together."

Come help us draw a cuddly soft toy!

We need some help from the world's youngest designers below 12 years old. Join our drawing competition from 19 - 29 November 2020 and stand a chance to turn your drawings into cuddly toys. Find out more info at IKEA.my/Family/Softtoy

How to participate:

- 1. Download the drawing template at https://family.ikea.com.my/drawing-template
- 2. Start drawing
- 3. Submit your drawing online and you'll receive an e-Diploma via email



Types of Christmas trees

Christmas tree, an evergreen tree decorated with lights and ornaments as a part of Christmas festivities. Christmas trees can be fresh-cut, potted, or artificial and used as both indoor and outdoor decorations. Christmas tree can be categorised in many different types, but the two famous types are: **Fir Trees** and **Pine Trees**.

Fir trees
The tree sha

Fir trees are a genus of the evergreen coniferous trees and are also a popular choice for the holiday season.

The balsam fir is an evergreen tree best known for its conical shape and dense, dark-green leaves that are flat and needle like. The most common Christmas tree used in many homes as it looks good and smells well.



The yellow-green branches of the fraser fir feature a conical shape with branches that angle slightly upward. Also known for being extra sturdy, making this Christmas tree a great option for heavy ornaments.



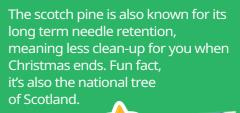


Pine trees

are evergreen conifers in the pinus genus and are the most common coniferous tree around the world.



The white pine features needles that grown in bundle. With bluish-green hues and pointed tips, the branches of this Christmas tree are flexible and give off little to no aroma.





Can be easily identified due to its short and twisted needles that grow in pairs. This particular pine tree features short branches with dense foliage that respond well to trimming.

Source

- https://www.britannica.com/plant/Christmas-tree
- https://www.proflowers.com/blog/16-types-of-chri stmas-trees



Winter art & craft

Make your very own handmade Christmas tree!

*Parental guidance recommended.

Materials:

- 3-5 empty tissue paper roll
- Green paint
- Newspaper or scrap paper
- Hole puncher
- PVA glue
- Bakers twine (optional)





Steps:

- 1. Flatten the tissue paper roll and sketch a Christmas tree to your preferred size.
- 2. Cut the outline of the Christmas tree sketch.
- 3. Next, mix the PVA glue with the green paint to paint the tree. Then wait till it's dry.
- 4. Make some paper confetti from newspapers/scrap papers using a hole puncher and draw a star on the paper to cut a Christmas tree star.
- 5. Once done, use the glue to stick the confetti around the tree and add the star at the top of the tree.
- 6. Finally, allow the craft to dry completely and make a loop with your bakers twine to hang the Christmas trees at your favourite places.











nuns



Decorate the Christmas tree







Make a wish list with 10 things you want to do in 2021.











14 Dec



homemade cookies

















Wrap some Christmas gifts for your mom and dad.





Watch a **Christmas film** with your whole family



Take a picture with your whole family with a big, big smile







Send in your answers with your name, Smålish passport number, age, address and contact details to sara@smales.com.my or smales, No.2, Jalan PJU 7/2, Mutiara Damansara, 47800 Petaling Jaya, Selangor by 11 December 2020.

30 lucky winners will each win a MATVRÅ Place mat.





About polar bear

The polar bear or the sea/ice bear are the world's largest land carnivore. They live along shores and on sea ice in the icy cold Arctic. When sea ice forms over the ocean in cold weather, many polar bears, except pregnant females, head out onto the ice to hunt seals.

Polar bears primarily spend 50% of their time hunting. They often rest silently at a seal's breathing hole in the ice, waiting for a seal in the water to surface. A polar bear may also hunt by swimming beneath the ice.

Type: Mammals

Carnivore Diet:

Average

25-30 years **Life Span**

in the wild:

Head and body: Size: 7.25 to 8 feet;

Tail: 3 to 5 inches

Weight: 408 to 726 kilograms



Polar bears are important as they represent a strong cultural significance for Arctic people and are the top predators in the food web which is significant to balance the food chain and ecosystem.



- https://kids.nationalgeographic.com/animals/mammals/polar-bear/
- · https://www.worldwildlife.org/species/polar-bear



Polar bears are classified as marine mammals as they spent their lives in the ice sea.



Polar bears are actually black, not white because furs are translucent, and only appears white because it reflects visible light.



They can swim constantly for days at a time.



Polar bears can overheat due to running and when temperature rises.

> These magnificent mammals have an incredible sense of smell (up to 16km away) which they use to track their favourite grub, seals.



Scientists can extract polar bear DNA from just their footprints.



Despite their size and bulk, polar bears are excellent swimmers, and have been spotted in waters over 100km offshore.









Polar bears clean themselves by rolling in the snow.



- https://www.natgeokids.com/uk/discover/animals/general-animals/polar-bear-facts/#:~:text=1)%20Po lar%20bears%20are%20found,(meat%20eaters)%20on%20Earth!
- https://www.wwf.org.uk/learn/fascinating-facts/polar-bears
- https://arctickingdom.com/10-fast-facts-polar-bears/

16

Threats to polar bear

Climate change is the greatest threat to polar bears. It is the process of our planet heating up and affecting the sea ice habitat which makes it harder for polar bears to hunt. Due to the climate change, ice melts faster and reforms back slower and this has led to fewer

slower and this has led to fewer opportunities for polar bears to feed and the growth of polar bears declines or in a poorer condition.



Pay a visit to the local zoo or nature reserve.

Some nature reserve or zoo have special guided tours and walks for kids. Talk to the rangers to find out whether there are any threatened species and how they are being protected. Learn more about these endangered species and join the local wild life activity organised.

Unhealthy bears can mean lower reproduction rates, higher cub mortality – and eventually, local extinction. The main causes of death for cubs are lack of food or lack of fat on nursing mothers.



reading encyclopedia, books or watching videos. Learn how the animal lives and what it eats. Try mirroring their body language to get a better feel for the animal and share what you've learned with your family and friends. The more you share the more everyone gains knowledge.

How can we help these

w endangered species?





Toxic pollution is also a threat to the polar bears because food chains are exposed to high level of toxic chemicals and polar bears feed on them, this then affects their growth.

Source

- https://arcticwwf.org/species/polar-bear/threats/
- https://www.natgeokids.com/uk/discover/geography/ general-geography/what-is-climate-change/



Recycle and buy sustainable products.

At home, you can help sort rubbish into things that can be recycled and things that can't. Many things can be recycled, including steel, aluminium cans and more. By recycling things, we are able to reduce the amount of rubbish and this will help the environment.

Sources:

- https://www.environment.gov.au/biodiversity/threatened/publications/factsheet-green-kids-guide-threatened-species-9-ways
- https://kids.nationalgeographic.com/explore/nature/mission-animal-rescue/raise-awareness/

Last issue's theme:

It's finally time for Sara and Bugbug to decorate their Christmas tree! How do you think it turned out?



Wan Syahmina Maritza Binti Wan Mohd Masdi, 10 years old



Abigail Yeong Huey, 9 years old



Sara and Bugbug were relaxing at a beautiful garden by the lake, what do you think they see?

Include your name, age, Smålish passport number and address, and send your drawing to sara@smales.com.my or smales, No 2, Jalan PJU 7/2, Mutiara Damansara, 47800 Petaling Jaya, Selangor by 11 December 2020. 2 lucky winners will each win a LILLABO 3-piece train set.





Every Chrismas, Sara and Bugbug each get a present from Santa .But on this Chrismas, when they woke up, they saw an extra present under the Chrismas tree. They were confused, but Bugbug just said: "Lets open our present first then open the other present."After they opened their present. They opened the extra present. There was nothing in it but a little piece of paper. It said;"To get to the treasure go to Dany's Donuts shop for the next clue." So they quickly ran to the donut shop. When they show the shop keeper the paper, the shop keeper said:" Well I don't know what are you talking about but would you like some donuts?" Sara and Bugbug accepted his offer, when they about to go home, the bag that held the donuts dropped and the donuts box fell out, they open the box and there was no donuts but a piece of paper and it look like some sort of map. The paper written" The treasure you want will be fun, the way you find it is to go to the place that full of ice, is not out door but indoor.".Sara and Bugbug though for a moment and Bugbug shouted:"The ice skating ring club." .So they went there. It was dark when they came in, all of a sudden the lights switched and every one shouted "MERRY CHRISMAS ." .It turns out the extra present is a clue to the party. They sang danced all day. At night they lied at the snow and saw a shooting

Wong Qi Xuan, 10 years old

It was the night before Christmas and every year, under the Christmas tree, there will be a present for Sara and Bugbug each. However, this year there was an extra present with no name on it. Curious, Sara asked if Bugbug has any idea whose present it was.

star.Sara shouted make a wish everyone. so they did.

Bugbug: I've no idea whose present is this. I wonder what's inside. Should we open it?

Sara: I don't think we should take what is not ours. Let's just wait on. Perhaps its owner will come and claim it. Let's open our own presents!

They both eagerly opened their presents. Sara received a three-ply washable face mask while Bugbug received a bottle of hand sanitizer. They were both really happy to receive such useful gifts. Soon after, they went to bed as it

The next morning, Sara and Bugbug were having their breakfast next to the Christmas tree.

Bugbug: I had the weirdest dream last night. I dreamt that the Coronavirus is finally defeated and we were the hero

Sara: (jaw dropped) Gosh, I had the same exact dream too!

They both looked at the unnamed present under the Christmas tree. It was unwrapped! There was a note next to it. The note wrote, "To: Everyone. Item: Coronavirus vaccine. Message: Merry Christmas. Stay healthy and coronavirus-free! From:"

Khaliff Iman, 8 years old

Last issue's theme:

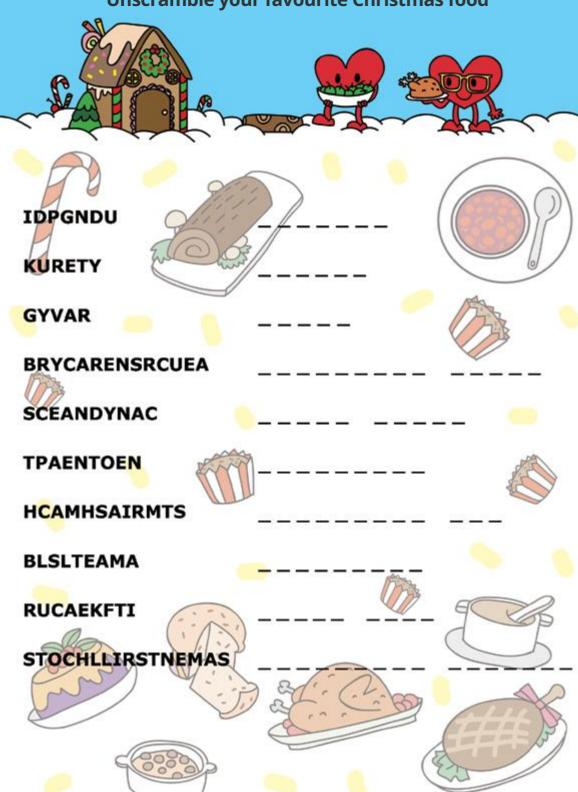
Every year, under the Christmas tree, there will be a present for Sara and Bugbug each. However, this year there is an extra present with no name on it. What do you think is inside the present and who left it there?

It's a beautiful day with sun ray shining through the window and colourful flowers flourishing at the front yard. Sara and Bugbug were having their tea time and adoring the beautiful nature and flying birds. Slowly the cloud starts to turn gloomy and....

Include your name, age, Smålish passport number and address, and send your letter to sara@smales.com.my or smales, No 2, Jalan PJU 7/2, Mutiara Damansara, 47800 **Petaling Jaya, Selangor** by **11 December 2020**. 2 lucky winners will each win a **LUSTIGT Wall shelf.**



Unscramble your favourite Christmas food



Wreck this page

Fill the page up with drawings of polar bears enjoying the Christmas festival.